

Datasheet

Xitanium Outdoor LV LED Drivers Adjustable Current Independent Xitanium 150W 2.45-4.9A AOC 230V 1220

Xitanium LV LED adjustable current drivers are specifically designed for maximum reliability and core flexibility in low voltage outdoor applications. With superior surge protection, these durable, independently housed drivers deliver consistent, high performance to luminaires even after multiple indirect lightning strikes – an ideal solution for OEMs that need reliable, adjustable output in a rugged independent form factor.

Benefits

- Low voltage/high current output fits the application of LED strings connecting in parallel
- IP rated housing could be put into a gearbox without fully sealed
- Quick solution without luminaries re-design (perfect for tunnel lighting application)
- AOC (Adjustable Output Current) gives the full flexibility to output different currents to spec-in different projects
- Easy adjustment of output current/voltage by only one screwdriver
- Robust specifications for moisture, vibration and extreme temperature protection
- Consistent quality of light over life cycle.

Features

- Robust anti-surge protection
- Outrush current limitation to protect module
- Adjustable output current with wide window
- High lifetime warrantee at Tc Max and Tc Lifetime

Applications

- Road and street lighting
- Area and flood lighting
- Tunnel lighting
- High-bay lighting

Electrical input data

Specification item	Value	Unit	Condition
Nominal Input Voltage	220240	V _{ac}	
Input Voltage AC	198264	Vac	Performance range
Operation Voltage AC	110305	Vac	Safety operation
Nominal Input Frequency	5060	Hz	
Input Frequency AC	4763	Hz	Maximum permissible range
Nominal Input Current	0.680.76	A	220V240V atfull load
Maximum Input Current	0.83	A	At 202V
Nominal Input Power	164	W	At 230V at full load
Power Factor	0.95		At 230V at full load
Total Harmonic Distortion	< 20	%	At 230V at full load
Efficiency	92	%	At 230V at full load

Electrical Output data

Specification item	Value	Unit	Condition
Regulation Method	Constant Current		
Output Voltage	1561	V _{dc}	
Output Voltage Max	75	V _{dc}	Peak voltage at open circuit
Output Current	2.454.9	A	Performance range
Output Current Tolerance	5	%	At max. output current, Ta=25 °C
Output Current Ripple LF	5	%	Ripple = peak / average, at<1kHz
Output Power	150	W	At full load
Galvanic Isolation	Yes		Double; 3750V

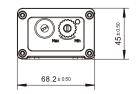
Electrical data controls input

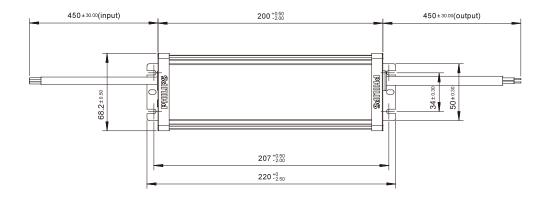
Specification item	Value	Unit	Condition
Control Method	N/A	V	
Digital Interface	N/A		According 2.0 specifications
Mains Control	N/A		Can be configured via MultiOne
Time-based Integrated Control	N/A		Can be configured via MultiOne
Dimming Range	N/A	%	

Wiring & Connections

Specification item	Value	Unit	Condition
Input Wire Size	1.0	mm ²	3-wire cable; 300V/500V rating or higher
Output Wire Size	1.5	mm ²	2-wire cable; 300V/500V rating or higher
Input & Output Wire Length	450 ±30	mm	Out of enclosure
Control Wire Size	N/A	mm	N/A
Control Wire Length	N/A	mm	







CE Isolation

	Input Wires	Output Wires	Chassis
Input Wires	N/A	Double	Basic
Output Wires	Double	N/A	Basic
Chassis	Basic	Basic	N/A

Operational Temperature and Humidity

Specification item	Value	Unit	Condition
Ambient Temperature	-40+55	°C	
Tcase Maximum	80	°C	Measured at Tc-point
Tcase Life	70	°C	Measured at Tc-point
Tcase Cut-Off	90	°C	Power to LEDs is reduced

Storage Temperature and Humidity

Specification item	Value	Unit	Condition
Ambient Temperature	-40+55	°C	

Lifetime

	1		
Specification item	Value	Unit	Condition
Lifetime	100,000	Hours	At T _{case} Life; Survival rate = 90%

Programmable Features

Specification item	Value	Remark	Condition
Adjustable Output Current (AOC)	N/A		See Design-In Guide
LED Module Temperature Derating (MTP)	N/A		
Constant Lumen Output (CLO)	N/A		
DC Emergency Dimming (DCEmDIM)	N/A		
Corridor Mode	N/A		
Energy Metering	N/A		
Diagnostics	N/A		

Features

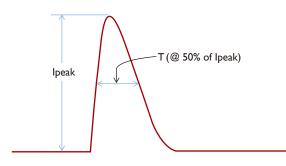
Specification item	Value	Remark	Condition
Over Temperature Protection	Yes	Dim Down	Automatic Recovery
Open Circuit Protection	Yes		Automatic Recovery
Short Circuit Protection	Yes		Automatic Recovery
Over Power Protection	Yes		
Hot Wiring	N/A		
Suitable for fixtures with Protection Class	Class I		

Certificates and Standards

Specification item	Value
Approval Marks	CE / CB / CCC / KC / TISI / ENEC
Ingress Protection Rating	IP65

Inrush current

Specification item	Value	Unit	Condition
Inrush Current Ipeak	50	A	At 230Vac
Inrush Current Twidth	460	μs	At 230Vac, measured at 50% Ipeak
Drivers per MCB 16A Type B	11	pcs	



Earth Leakage Current

Specification item	Value	Unit	Condition
Typical Touch Current	2	mApk	Meets IEC60598; LED module not included

Surge Capability

Specification item	Value	Unit	Condition
Mains Surge Capability Differential Mode	4	KV	L-N, 20hm
Mains Surge Capability Common Mode	6	KV	L/N-GND, 12Ohm

Wiring & Connections

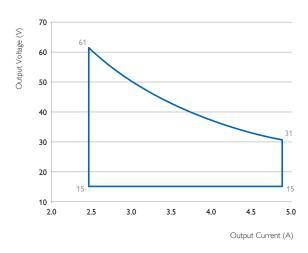
Specification item	Value	Unit	Condition
Length overall	220	mm	
Width overall	68.2	mm	
Height overall	45	mm	
Mounting Holes Distance	207	mm	
Mounting Holes Width	34	mm	
Mounting Holes Size	4	mm	For M4 with max head diameter of 10mm
Weight	920	g	

Logistical Data

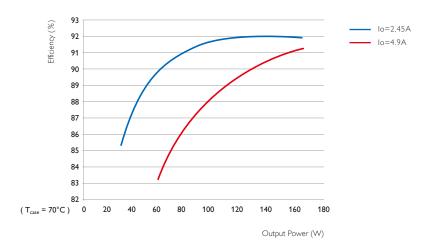
Specification item	Value		
Product Name	Xitanium 150W 2.45-4.9A AOC 230V I220		
Logistics Code 12NC	929001404480		
Pieces per Box	10		

Graphs

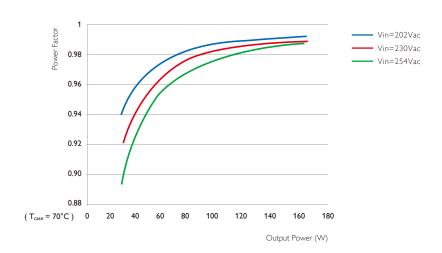
Operating window



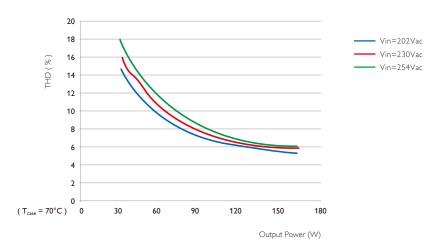
Efficiency versus output power



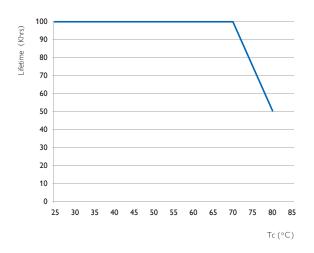
Power factor versus output power



Total Harmonic Distortion



Lifetime vs Tcase





©2015 Koninklijke Philips Electronics N.V.

All rights reserved. Reproduction in whole or in part is prohibited without the prior written consent of the copyright owner. The information presented in this document does not form part of any quotation or contract, is believed to be accurate and reliable and may be changed without notice. No liability will be accepted by the publisher for any consequence of its use. Publication thereof does not convey nor imply any license under patent- or other industrial or intellectual property rights. Data subject to change.

Date of release: December 14, 2015

www.philips.com